

Please submit your **Program of Excellence Application Form**, in person or email to enrolments@albanycreekshs.eq.edu.au

Submit your **creative video** on USB to the ACSHS office in an **ENVELOPE** with the following clearly written on the front:

Enrolments/Program of Excellence - Media Arts Coordinator

Name of Student

Video File: Make use of the naming Convention:

LASTNAME_FIRSTNAME-EXCELLENCE PROGRAM MEDIA_2025.mp4

(note: you may also save this as a .mov file)

(Please note the USB will not be returned)

If you cannot submit the video on USB, follow the online option below.

HOW TO SUBMIT YOUR APPLICATION

Program of Excellence Application Form

The application form must be received by 5pm Friday 7 June 2024 either in person at the School Administration Office, e-mail to <u>enrolments@albanycreekshs.eq.edu.au</u> or post to PO Box 40, Albany Creek 4035.

Please register your child's application through trybooking at: https://albanycreekshs.eq.edu.au/enrolments/enrolling-at-our-school

* trybooking

Please note an Expression of Interest (EOI) to Enrol to Albany Creek State High School must also be submitted in addition to the Program of Excellence application. The EOI for 2025 is available on the Albany Creek State High School website, <u>https://albanycreekshs.eq.edu.au/enrolments/enrolling-at-our-school</u>

Video Application

In addition to the application form, acceptance to the program is based on each student's creative video entitled "How I See the World". The video is a minimum of 1 minute and is saved as an .mp4 file OR .mov

Creative Videos will be accepted though the following platforms:

- A USB submitted to the office, in an envelope clearly labelled with the student's name and Enrolments/Program of Excellence – Media Arts Coordinator. You must follow the naming convention above for the video file.
 - or
- 2. **OneDrive** sent to erigb7@eq.edu.au a Queensland Government MIS login is required.



How to Submit on USB:

You are submitting a creative video entitled "How I See the World".

The video is a minimum of 1 minute.

The video is saved as an .mp4 OR .mov file.

Please save using the naming convention:

LASTNAME_FIRSTNAME-EXCELLENCE PROGRAM MEDIA_2025.mp4

Or

LASTNAME_FIRSTNAME-EXCELLENCE PROGRAM MEDIA_2025.mov

How to submit on OneDrive:

(Note: If you do not have a Queensland Government MIS login you are to submit your video to the office on a USB.)

Please ensure you save your video file using the following naming convention.

LASTNAME_FIRSTNAME-EXCELLENCE PROGRAM MEDIA_2025.mp4

Or

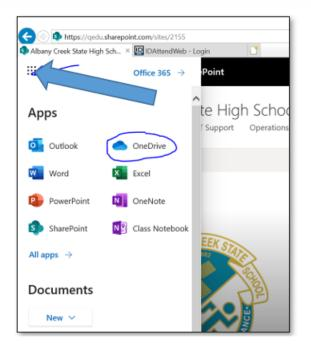
LASTNAME_FIRSTNAME-EXCELLENCE PROGRAM MEDIA_2025.mov

Submitting through OneDrive requires a DOE MIS login, please sign into your account.

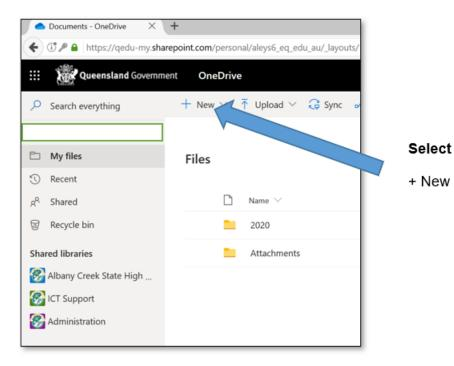
Microsoft
druel1@eq.edu.au
Stay signed in?
Do this to reduce the number of times you are asked to sign in.
Don't show this again
No <u>Yes</u>

Click on the 9 dots in the top lefthand corner and select **OneDrive**.

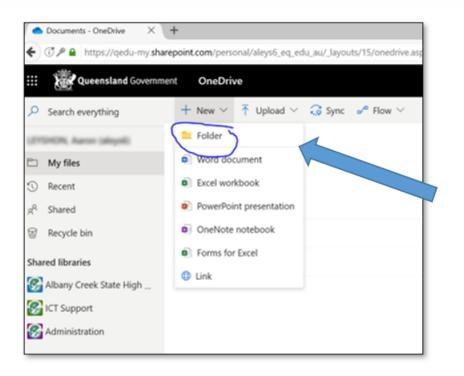




Click on the 9 dots in the top lefthand corner and select OneDrive.







Create a folder and name it

LastName_FirstName_POE. Media2024

 Media - OneDrive 	+
🗲 🗇 🖉 🔒 https://qedu-my.sha	arepoint.com/personal/aleys6_eq_edu_au/_layouts/15/onedriv
Queensland Governm	nent OneDrive
Search everything	+ New 🗸 🔻 Upload 🗸 🖻 Share 🔏 Copy li
	Files
🗀 My files	Files > Meura
🕚 Recent	
R ^R Shared	🗅 Name 🗸
Recycle bin	
Shared libraries	
Albany Creek State High	

Open your child's folder

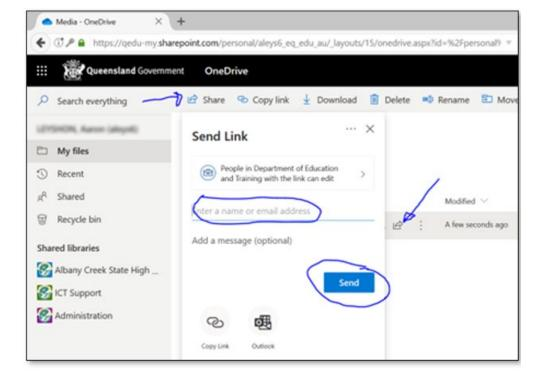
Ensure the file has been named following the naming convention above.

Click "upload" and select the file to upload.

Wait for the file to upload and then select the greyed-out circle







Open Your student's folder and click on share and send the link to erigb7@eq.edu.au

Your video will upload to Liz Rigby, Head of Department – The Arts at Albany Creek State High School.